

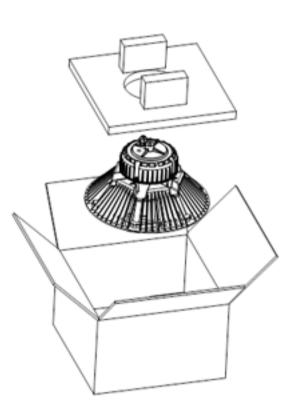
Tri-Angle Design, fixed Lamp body more safe





100、150、200W without UGR Cover







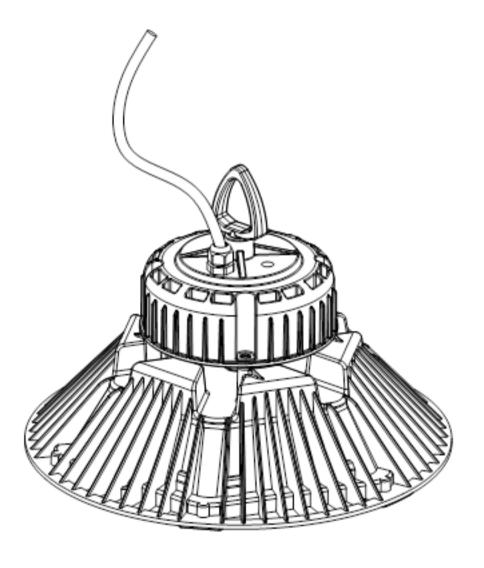
We provide good product and perfect lighting solution manufacture.

1. Open the box, Take out Luminaires and lifting ring.






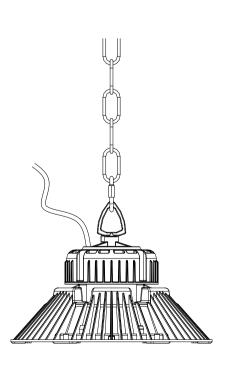
2. Fixed lifting ring with luminaires.

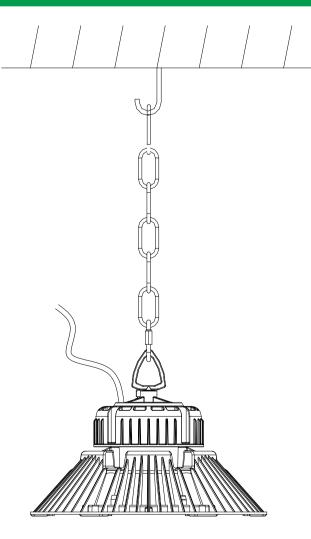


## 3.Install the chain, then install the LED high bay light.



## 4.Connect to electrical power.





## Attention::

1. Risk of electric shock: During full installing, please be sure power is turn off. 2. Three wires for power input, Brown is for "+", blue is "-", and Yello/Green is for Ground, as following picture:

Ground: ( Call And Blue: N input wire